





TITANIC THE ARTIFACT EXHIBITION



CLASSROOM LESSON PLANS AND FIELD TRIP ACTIVITIES




TABLE OF CONTENTS

| INTRODUCTION |
|-------------------------------------|
| GETTING READY4 |
| Preparing to Visit the Exhibition |
| What Students Want to Know |
| Chaperone Responsibilities |
| The History of <i>Titanic</i> |
| National Curriculum Standards |
| CLASSROOM LESSON PLANS AND |
| FIELD TRIP ACTIVITIES8 |
| Elementary School |
| ADDITIONAL STUDENT ACTIVITIES23 |
| Field Trip Scavenger Hunt |
| Word Search |
| Crossword Puzzles |
| Answer Key |
| APPENDIX29 |
| Project Ideas |
| Facts & Figures |
| Primary Sources: Eyewitness Reports |
| Newspaper Headlines |
| Ship Diagram |
| Epilogue: Carpathia |

TITANIC

Produced By





E/M Group 3045 Kingston Court Suite I Peachtree Corners, GA 30071 **E/M GROUP** www.emgroup.com

> www.titanicboston.us www.titanicorlando.com www.titaniclasvegas.com www.discovertitanic.com

Design: E/M Group, LLC

© 2023 E/M Group

All rights reserved. Except for educational fair use, no portion of this guide may be reproduced, stored in a retrieval system, or transmitted in any form or by any means —electronic, mechanical, photocopy, recording, or any other without explicit prior permission from E/M Group. Multiple copies may only be made by or for the teacher for class use.

INTRODUCTION

We invite you and your school group to see *Titanic: The Artifact Exhibition* and take a trip back in time. The galleries in this fascinating Exhibition put you inside the *Titanic* experience like never before. They feature real artifacts recovered from the ocean floor along with room re-creations and personal histories, each highlighting a

...a great catalyst for lessons in science, history, geography, English, math, and technology.

different chapter in the compelling story of *Titanic*'s maiden voyage. Board *Titanic* using a replica White Star Line ticket belonging to an actual passenger, touch an iceberg, and learn about artifact recovery and conservation.

Titanic: The Artifact Exhibition is a great catalyst for lessons in science, history, geography, English, math and technology. Many students are familiar with the compelling story behind the Ship's promised voyage and tragic demise. Innovative educational resources link this innate fascination to classroom-friendly lessons that will generate student interest before your visit and extend student learning beyond your field trip.

Our award-winning *Titanic* Teacher's Guide includes activities for elementary, middle, and high school levels aligned to the national standards from NCSS and NCTE. These lessons, which come with ready-to-copy Student Activity Pages, are designed to be used by social studies and language arts classes before, during, and after your field trip. The Appendix includes suggestions and links for activities in science and math.

This Teacher's Guide features a variety of methods and projects for those educators who strive for differentiated instruction in their classrooms. While learning about *Titanic*, students can analyze primary sources, explore history through music, perform historical reenactments, sharpen their geography skills, and find connections to the Ship's story within their own communities and families.

Teachers will find something to engage students of all skill levels and interests. Thank you for sharing this innovative learning experience with your students. We look forward to seeing you at *Titanic: The Artifact Exhibition*.



GETTING READY

Preparing to Visit the Exhibition

Titanic was conceived in 1907 and met with disaster in 1912. The story has been told and retold, but never more poignantly and passionately than by the artifacts in this Exhibition. Painstakingly recovered from the debris field surrounding the wreck site and artfully conserved, these three-dimensional objects represent the vessel and the 2,208 souls who journeyed with *Titanic* into history.

The galleries in the Exhibition—featuring real artifacts, room re-creations and personal histories—each highlight a different chapter in the compelling story of *Titanic*'s maiden voyage.

The **Construction Gallery** focuses on the design and invention of *Titanic*. It showcases the shipyards of Harland & Wolff, who hoped to be the most technologically advanced and progressive shipbuilder in the world.

The **Departure Gallery** allows students to feel what it was like to set sail that fateful day, April 10, 1912.

After boarding *Titanic*, students enter the **Passenger Gallery**. Brass railings and a rich carpet runner lead down an elegant hallway and past a series of numbered doors. The focal point of this gallery is the **First Class Stateroom**. This cabin contains re-creations of *Titanic* furniture along with clothing and personal belongings of first-class passengers.



The **Verandah Café Gallery** (above) features first-class china, crystal, dinnerware, and silverware. Menus from the restaurants of *Titanic* are displayed.

In the **Passenger Gallery**, students learn individual stories and view personal artifacts recovered from the ocean floor.

The **Third Class Cabin Gallery** includes a re-creation of the simple accommodations offered to those passengers traveling in steerage. Though basic, these cabins provided much greater comfort than any other ship at that time.

By touching the frigid wall of ice in the **Iceberg Gallery**, students will discover how cold it was in the North Atlantic on the night *Titanic* sank. In -2° Celsius (28° Fahrenheit) water there was little chance for survival. Death from hypothermia came quickly.

The **Discovery Gallery** shows how *Titanic* was found and what lies in the debris field. Students will learn about artifact recovery and conservation efforts.

The **Memorial Gallery** lists over 2,200 names of those who were lost and those who were saved. Students will find the name from their boarding pass on this wall.

What Students Want To Know

How are these artifacts recovered from Titanic?

Nautile and MIR submersibles are used to recover artifacts from the ocean floor. These machines are equipped with mechanical arms capable of scooping, grasping, and recovering the artifacts, which are then either collected in sampling baskets or placed in lifting baskets. The crew compartment of each submersible accommodates three people—a pilot, a co-pilot, and an observer—who each have a one-foot-thick plastic porthole between themselves and the depths. Both submersibles have the capabilities of operating and deploying a remotely operated vehicle, or ROV, from a 110-foot tether which is then flown inside the wreck to record images. It takes over two and a half hours to reach the *Titanic* wreck site. Each dive lasts about 12 to 15 hours with an additional two hours to ascend to the surface.

How are the artifacts conserved?

The conservation treatment begins once the artifact is exposed to the air, undergoing an immediate stabilization process. Once removed from the water, the artifact is cleaned with a soft brush and placed in a foam-lined tub of water. It then goes to the conservation laboratory where contaminating surface salts are leached out. Metal objects are placed in a desalination bath and undergo the first steps of electrolysis, a process that removes negative ions and salt from the artifact. Electrolysis is used to remove salts from paper, leather, and wood as well. These materials also receive treatments of chemical agents and fungicides that remove rust and fungus.



Once artifacts made of wood and leather begin to dry, they are injected with a water-soluble wax which fills artifact capillaries previously occupied by water and debris. Artifacts made of paper are freeze-dried to remove all the water and then treated to protect against mold. At this point conservation for exhibition is complete. All recovered artifacts are carefully maintained in an environment of controlled temperature, humidity, and light.

Why did so many third-class passengers die in the sinking?

The forward part of the boat deck was promenade space for first-class passengers and the rear part for second-class passengers. People from these classes had the best chance of getting into a lifeboat simply because they could get to them more quickly and easily than passengers in Third Class, whose cabins and common areas were located on the Ship's lower levels.

Are there still dead bodies on the bottom of the ocean?

No skeletons remain at the wreck site. Any bodies carried to the seabed with the wreck were eaten by fish and crustaceans.



Teacher's Expectations

As a chaperone, you are responsible for helping your students get the most out of this very unique learning experience. To keep order, you need to stay with your assigned group of students throughout your visit. If you leave a gallery, they leave a gallery. If you are still in a gallery, they are still in a gallery. Please supervise your students in the retail area and in the restrooms as well.

Some of the more popular items in the store for students (from \$1–\$15) include *Titanic* pencils, models, and t-shirts; and for teachers (\$10–\$40) you will find *Titanic* books, DVDs, and posters.

While your students are busy learning, discovering, questioning and reflecting, we ask that you help us reinforce some basic rules of museum etiquette. Keep your voices low. Do not gather at the entrances or exits to the galleries. Do not lean against walls or block the flow of traffic for our other patrons. Some teachers may have assigned activities for students to complete as they move through the galleries. Please remind them not to lean on the glass cases or on the walls to write. They should use a notebook or a clipboard to fill out their papers.

We know that this is a fascinating Exhibition to view, but please remember that your top priority is to monitor your students and keep them focused so that they can meet their teacher's expectations.

We greatly appreciate your participation in making this a memorable field trip for everyone from your school. Thank you!

History Of Titanic

There are many books and online sources available for further information on *Titanic*. It is worth noting that even the factual information about *Titanic* varies widely between the different sources. For all that is known and theorized about *Titanic*, it is in many ways still a mystery.

Titanic's accommodations were the most modern and luxurious on any ocean and included:

- Electric light and heat in every room
- Electric elevators
- Swimming pool and Turkish bath
- Squash court
- Two barber shops
- Gymnasium with mechanical horse and camel
- A six-story, glass-domed grand staircase
- Two musical ensembles
- Two libraries

THE PLAN

The intensely competitive trans-Atlantic steamship business had seen recent major advances in ship design, size, and speed at the onset of the 20th century. White Star Line, one of the leaders, determined to focus on size and elegance rather than pure speed. In 1907, White Star Line's Managing Director J. Bruce Ismay and Lord William James Pirrie, a partner in Harland & Wolff (White Star Line's shipbuilder) conceived three magnificent steam ships which would set a new standard for comfort, elegance, and safety. The first two were to be named *Olympic* and *Titanic*, the latter name chosen by Ismay to convey a sense of overwhelming size and strength. The third would be named *Britannic*.

Construction of *Titanic* started in March 1909. Harland & Wolff's Belfast shipyards had to be redesigned to accommodate the immense projects while White Star's pier in New York had to be lengthened to enable the ships to dock. The "launch" of the completed steel hull in May, 1911, was a heavily publicized spectacle. The *Titanic* was then taken for "fitting out" which involved the construction of the Ship's many facilities and systems, her elaborate woodwork and fine decor.

THE VOYAGE

The maiden voyage lured the "very best people": British nobility, American industrialists, the cream of New York and Philadelphia society. It also attracted many poor immigrants, hoping to start a new life in America or Canada.

The journey began at Southampton on Wednesday April 10, 1912, at noon. By sundown, *Titanic* had stopped in Cherbourg, France, to pick up additional passengers. That evening she sailed for Queenstown, Ireland, and at 1:30 p.m. on Thursday, April 11, she headed out into the Atlantic.

The winter of 1912 had been unusually mild, and unprecedented amounts of ice had broken loose from the arctic regions. *Titanic* was equipped with Marconi's new wireless telegraph system and two Marconi operators kept the wireless room running 24 hours a day. On Sunday, April 14, the fifth day at sea, *Titanic* received five different ice-warnings, but the captain was not overly concerned. The Ship steamed ahead at 22 knots and the line's Managing Director J. Bruce Ismay relished the idea of arriving in New York a day ahead of schedule.

THE NIGHT

On the night of April 14, wireless operator Jack Phillips was busy sending chatty passengers' messages to Cape Race, Newfoundland, where they could be relayed inland to friends and relatives. He received a sixth ice-warning that night and put that message under a paperweight at his elbow. It never reached Captain Edward J. Smith or the officer on the bridge. By all accounts, the night was uncommonly clear and dark, moonless but faintly glowing with an incredible sky full of stars. The sea was, likewise, unusually calm and flat; "like glass", said many survivors. The lack of waves made it even more difficult to spot icebergs since there was no telltale white water breaking at the edges of the bergs.

At 11:40 p.m., Frederick Fleet, the lookout in the crow's nest, spotted an iceberg dead ahead. First Officer William Murdoch ordered the Ship turned hard to port. The Ship turned slightly, but it was much too large, moving much too fast, and the iceberg was much too close: 37 seconds later, the greatest maritime disaster in history began. During that night of heroism, terror, and tragedy, 712 lives

were saved, 1496 lives were lost, and many legends were born.

National Curriculum Standards

National Council for the Social Studies (NCSS) The National Council of Teachers of English (NCTE)

Elementary School Teacher's Guide Lesson Plans: NCSS Early Grades

- 1. Culture: b, c
- 2. Time, Continuity, Change: a, b, c, d, e, f
- 3. People, Places, and Environments: a, b, e, g
- 4. Individual Development and Identity: b, e, g, h
- 5. Individuals, Groups, and Institutions: b
- 7. Production, Distribution, and Consumption: b
- 8. Science, Technology, and Society: a

Middle School Teacher's Guide Lesson Plans: NCSS Middle Grades

- 1. Culture: b, c, e
- 2. Time, Continuity, Change: a, b, c, d, e, f
- 3. People, Places, and Environments: a, b, c, d, g, i
- 4. Individual Development and Identity: a, b, d, e, g,
- 5. Individuals, Groups, and Institutions: a, b
- 6. Power, Authority, and Governance: g, h
- 7. Production, Distribution, and Consumption: i
- 8. Science, Technology, and Society: a
- 9. Global Connections: a

High School Teacher's Guide Lesson Plans: NCSS High School

1. Culture: b, d

TITANIC: The Artifact Exhibition

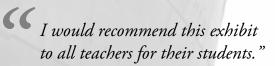
- 2. Time, Continuity, Change: a, b, c, d, e, f
- 3. People, Places, and Environments: a, b, c, d, i
- 4. Individual Development and Identity: a, b, h
- 5. Individuals, Groups, and Institutions: a, b
- 7. Production, Distribution, and Consumption: h
- 8. Science, Technology, and Society: a, b
- 9. Global Connections: a, c

NCTE Standards: 1, 3, 5, 7, 8, 12

CLASSROOM LESSON PLANS AND FIELD TRIP ACTIVITIES

Elementary School Teacher's Guide

- 1. Pack Your Bags
- 2. Now and Then
- 3. Extra! Extra! Read All About It!
- 4. Artifacts
- 5. A Picture is Worth a Thousands Words!
- 6. Are We There Yet?
- 7. A Ticket to Ride
- 8. All Aboard! Titanic Boarding Passes... A Lesson in History
- 9. I Was There?
- 10. Telling Time




TITANIC: The Artifact Exhibition

The lessons in the Elementary School Teacher's Guide are specifically geared toward social studies with inherent language arts components. However, a unit on *Titanic* can be easily incorporated into many subjects. For example, in a music class the students can sing songs popular in the early 1900s. In PE class, the students can play games common at that time. For art, students can frame black-and-white photos taken on a day that they come in period costume. In the Appendix, you will find a list of several recommended activities for all levels. More comprehensive activities/experiments can be found in the *Titanic Science* workbook provided separately.

For reading, there are several excellent historical fiction books available for this level such as *White Star: A Dog on the Titanic, Dear America's Voyage on the Great Titanic: The Diary of Margaret Ann Brady*, and *Magic Tree House: Tonight on the Titanic.* These books are also a convenient way to teach the difference between fact and fiction. After reading one or listening as a class, the students can look for discrepancies when they visit the Exhibition.

The targeted grade level is 3–5. Many can be easily simplified for K–2. Teachers will also want to consult the Middle School Guide. Some of the lessons have components that must be done before the field trip to *Titanic: The Artifact Exhibition*, some are for after the trip, and some are for both. Most also have activities to be completed by the students while at the Exhibition. Please preview the lessons carefully so everyone will be prepared. Feel free to select all or part of the lessons. Older students may be able to complete all the work in the Guide designed to be done at the Exhibition, while one activity may be enough for the younger grades. Some lessons include reproducible Student Activity pages which you will find at the end of the lesson descriptions and instructions.



DRAFT: WORK IN PROGRESS APRIL 2023

Lesson 1: Pack Your Bags



Leather bag recovered from the ocean floor.

Explain to the students that some of the people traveling on *Titanic* were going on vacation, but many of them were moving to find new homes. Ask students to look for bags and suitcases at the Exhibition. You may want them to draw a picture to help them remember later.

Introduce the lesson:

Imagine that your family is moving to a new house, but there's only enough room for you to bring one suitcase,

just like the ones you saw on the field trip.

- Make a list of your most important things to go into your bag.
- List the reasons a family might have to move far away, especially if they can't take very many things with them.
- Pretend that someone far in the future has found this bag. What do the things inside tell them about you?

Write a report as this archaeologist in the future explaining what was "discovered" and what can be learned from it about life in the early 21st century.

Lesson 2: Now and Then

Student Activity page 13

In this activity, students will compare objects from their own life to those of 1912. Instruct students to fill in column 1 of the chart ("Mine") before the field trip. These can be their favorite of that item or what is typical for their family. Column 2 ("On *Titanic*") will be filled in as they look at the artifacts and photographs at the Exhibition. Columns 3 and 4 can be completed and discussed after the trip. Further information for column 2 can be researched after the trip if necessary. Also, you may want to assign a specific number of the items to be done, like any 8 of the 10.

Lesson 3: Extra! Extra! Read All About It!

Titanic had its very own newspaper published daily aboard the Ship, the *Atlantic Daily Bulletin*. It contained news articles, advertisements, daily menus, stock prices, horse-racing results, and society gossip.

This activity can be done before or after the field trip. Working in groups, your class is going to produce its own issue of the paper. Each group can be assigned one topic, page, or section. Possibilities include what children did for fun on the Ship, the biographies of the Ship's crew, biographies of some of its famous passengers, connections to your own community, and anything else you can think of that would be appropriate for a newspaper in 1912. Make sure illustrations and advertisements are included. Looking through Lessons 7–9 in the Middle School Guide may provide further ideas and information on topics to research.

The format for this project can vary depending on your class skills and resources. For example, each section of the "paper" could be done on a poster, and mounted for display. Desktop publishing can also be used for a professional-looking product.



Although his luggage containing this calling card was on *Titanic*, Mr. Irwin was not as he had missed the boat.

Lesson 4: Artifacts Student Activity page 14

Make sure students understand the definition of an artifact before beginning. Their task is going to be to find three artifacts at *Titanic: The Artifact Exhibition* whose owners have been identified. The worksheet provides a chart and a creative writing assignment. After the field trip, have students research the lives of those individuals by looking up the people on the passenger lists available at Encyclopedia Titanica www.encyclopediatitanica.org under the "People" section or via their "Search" function.

These biographies can be used as subjects for several forms of assessment. Some suggestions are a mobile, timeline, or poster with key events illustrated; an informative letter from the passenger; written reports; "autobiographies" presented in costume; "diary" entries; and skits, interviews, or dialogues among several "characters." This part of the lesson correlates well with Lesson 9.

Lesson 5: A Picture is Worth a Thousand Words! Student Activity page 15

This lesson demonstrates to the students how we don't learn history only by reading books. They will look for and keep track of the photographs, diagrams, and models used in *Titanic: The Artifact Exhibition* to tell the Ship's story. They will tally each time the Ship is depicted in one of those three formats and answer questions about those totals. For lower grades, this makes an excellent counting and sorting activity. For all grades, it transitions easily into an art project.

Lesson 6: Are We There Yet?

Student Activity page 16

This is a geography activity that requires locating and labeling places on a map. You will need to provide a black-line master map for your students to use. Make sure it shows the Atlantic Ocean with land on either side. Students will also need an atlas.

Instructions are on the Student Activity page. The amount of detail expected on the map can vary with the grade level. For upper level grades, make sure the map has longitude and latitude lines marked on it. A simplified grid for longitude and latitude is also available on the Student Page. A map is provided to show *Titanic*'s route.

Lesson 7: A Ticket to Ride Student Activity page 18

Tell your students they have been hired to redesign the tickets used to board *Titanic*. While on the field trip, they must fill in the chart on their Student Activity page. Their final ticket design must incorporate that information somehow. For examples, students can refer to the Boarding Pass they received at the Exhibition as well as the picture of an authentic ticket on their worksheet.



Lesson 8: All Aboard! *Titanic* Boarding Passes... A Lesson in History

Continuing with the Boarding Pass referenced in Lesson 7, this lesson examines stratification in society and can also be expanded with the same biography activities as described in Lesson 4 and included in Lesson 9.

Upon arriving at the Exhibition, students will "board" *Titanic* using replica tickets from White Star Line. Each boarding pass includes the name of an actual passenger on board the Ship thus enhancing the historical relevance and personal experience for your students. Throughout the Exhibition, your class will learn about early 20th century grandeur as they walk through re-creations of several actual interiors of the Ship. Students will track the experience of the passenger on their boarding pass as they move through the Exhibition.

Before your field trip:

Define and discuss the terms "first-class," "second-class," and "third-class." Many students will give a definition that has to do with school—"English class" or "math class". Lead students towards other definitions by asking: What does it mean to fly "first-class" on an airplane? What does "class" mean in the phrases "upper-class," "middle-class," and "working-class?" Do you see examples of this in our daily life?

Explain to your students that on *Titanic*, passengers could book passage in the first-class, second-class, or third-class cabins. You may want to share with them what it would cost in each class in today's dollars and provide concrete examples of what has a comparable cost today: First Class Deluxe Parlor Suite = \$103,000; Second Class Ticket = \$57,200; Third Class Berth = \$900.

At the Exhibition:

Students may want to take notes while they are at the Exhibition. As they enter the Memorial Gallery, students will see the fate of their individual passengers by locating their names on the manifest.

After the field trip:

Have students create an illustration of the person from their Boarding Pass in a cabin appropriate to their status. Researching the specific person on Encyclopedia Titanica www.encyclopedia-titanica.org will provide additional details to incorporate, perhaps even a photograph of the person or a list of their personal belongings to include in the picture.

Lesson 9: I Was There!?

Student Activity page 19

This activity has 2 parts, both of which enhance the students' concept of their place in history. The first makes connections to their family history and the second to their local community. Both activities use Encyclopedia Titanica www.encyclopedia-titanica.org. Lists of passengers from *Titanic* are available online there in the "People" section. There is also a "Search" feature provided on the site.

Both activities are begun before the field trip, with a part to be done at the Exhibition, and extension activities for afterwards. The last column on the charts asks whether or not there is anything at the Exhibition that is connected to these people and if so, to describe what it is.

Once the data has been collected, this lesson can be used as a launching point for the biographical activities described in Lesson 4.



- 1. Students search for real passengers with their own last names. Have them enter their last name in the Search box on the upper right. This will pull up a list of articles for passengers with that last name. They will be able to read the biographies online and complete the Student Activity page. To avoid the possibility of a name not being found, students may work together and "borrow" a partner's name for the chart part of this lesson, or use a maiden name from their own family.
- 2. Have students search for their state to find passengers associated with their area. Students need to find out if it was the passengers' home, their destination, or perhaps they were just passing through.

This will be indicated in the "Local connection" column of the chart where a specific city or county should be included if given. You will need to provide students with a map of your state.

Lesson 10: Telling Time Student Activity page 21

In this activity students gain perspective of the time frame in which *Titanic* sank. They will learn what time of day and night some of the important events happened on the Ship. They will develop a sense of historical empathy by comparing those events to their own schedule. Students will have to keep track of their routine for one Sunday and Monday. For younger grades, parents may need to help with this part. This information is recorded in the last column of the time table on the Student Activity page. While at the Exhibition, the students will look for photographs or artifacts that demonstrate the events in the *Titanic* column.

Lesson 2: Now and Then

| | Mine | On Titanic | How are they the same? | How are they different? |
|-----------------|------|------------|------------------------|-------------------------|
| Song or music | | | | |
| Dressy clothes | | | | |
| Shoes | | | | |
| Jewelry | | | | |
| Hair style | | | | |
| Hat | | | | |
| Food | | | | |
| Sports or games | | | | |

Titanic: The Artifact Exhibition has many artifacts from the Ship for you to study. Sometimes we can even find out who owned these things a long time ago. Find 3 artifacts and see what they "tell" you. Make sure you are looking for articles whose owners' names we know.

| What is the artifact? | What does it look like? | Who owned it? |
|-----------------------|-------------------------|---------------|
| 1. | | |
| | | |
| | | |
| | | |
| 2. | | |
| | | |
| | | |
| | | |
| 3. | | |
| | | |
| | | |
| | | |

On separate paper, write a short story about *Titanic* that includes all 3 artifacts as part of the story. Draw the artifacts to illustrate your story. Read your story to your class and show them your pictures.

TEWORK IN PROGRESS
APRIL 2023

A

Lesson 5: A Picture is Worth a Thousand Words!

You won't be able to look at the real *Titanic* today because it is still on the bottom of the ocean, but you will be able to see what the Ship looked like. As you walk through the Exhibition you will see the Ship shown in photographs, drawings, and in miniature models. Every time you see the whole Ship shown in one of these three ways, keep track of it in the proper column.

| Photograph | Drawing | Model | |
|------------|---------|-------|--|
| | | | |
| | | | |
| | | | |
| | | | |
| | | | |
| | | | |
| | | | |
| | | | |
| | | | |
| | | | |
| | | | |
| | | | |
| | | | |
| | | | |
| | | | |

- 1. Add up the total of each: photograph, drawing, model. Which kind is used the most? Why do you think that is so? Which one teaches us more about the Ship? Why?
- 2. Create your own *Titanic* as a painting, drawing, collage, mosaic, model, or sculpture. Make it look as much like the real one as you can.

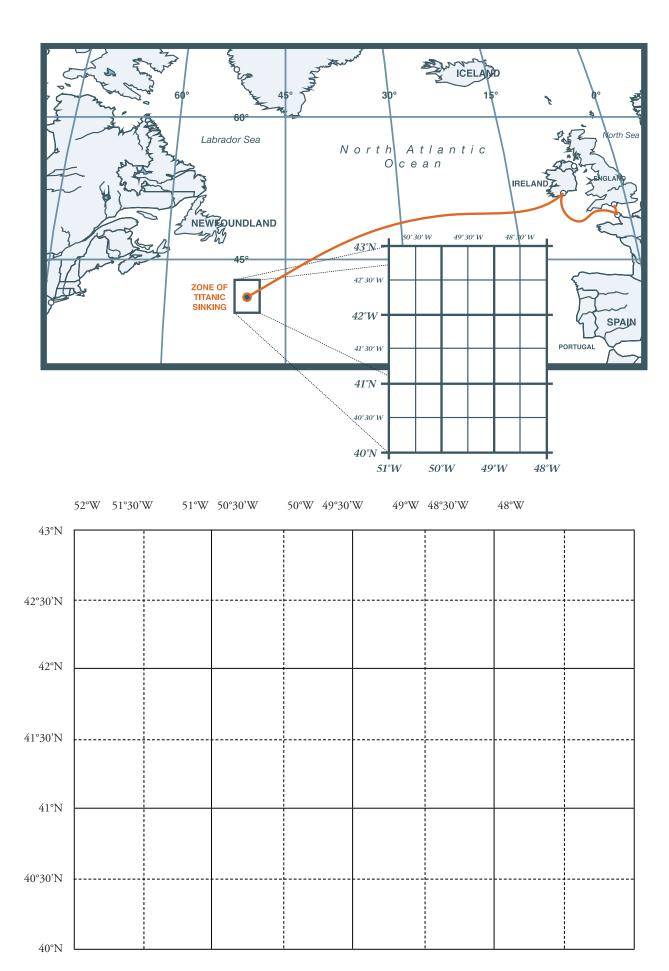
Lesson 6: Are We There Yet?

Where was *Titanic* going when it hit the iceberg? Where did it sink into the ocean?

- 1. On your map, color the ocean light blue and label it Atlantic Ocean.
- 2. Color the land light green. Find where each of these countries is located and label them: Ireland, England, France, USA, and Canada.
- 3. Using the map below, draw in the route of *Titanic* in red. Put a star where the Ship sank.
- 4. If your state is shown in the map, label it and identify your city on the map.
- 5. Locate and label the icebergs and the Ship's positions.

| Icebergs reported by other ships | 41°51'N, 49°52'W 41°27'N, 50°8'W 42°5'N, 50°7'W |
|----------------------------------|---|
| Titanic's 1st emergency message | 41°46'N, 50°14'W |
| Wreck found | 41°44'N, 49°56'W |

FT: WORK IN PROGRESS | APRIL 2023




Lesson 7: A Ticket to Ride

Find this information at *Titanic: The Artifact Exhibition*. After the field trip, look up any information that you still need to find.

| Date the Ship set out | |
|----------------------------|--|
| Place left | |
| Scheduled arrival date | |
| First Class ticket price | |
| Second Class ticket price | |
| Third Class ticket price | |
| Company that made the Ship | |
| Captain's name | |
| | |

You have been hired to redesign the ticket for *Titanic*! Make sure you include all the information from the chart on your ticket. Look at the Boarding Pass you received on the field trip and the ticket below for ideas.



Date Lesson 9: I Was There!? Name

room. The last column is filled in during your field trip. If something that belonged to or mentions them can be seen at the Exhibition, explain what it is. Part 1: Look for passengers on Titanic that had the same last name as you. Fill in this chart with their information. Use separate paper if you need more

| Name | Boy or Girl? Age? | Class on Ship | Last residence | qof | At Exhibition |
|------|-------------------|---------------|----------------|-----|---------------|
| | | | | | |
| | | | | | |
| | | | | | |

Answer questions on separate paper:

- How many passengers on the Ship had the same last name as you? Did anyone have your whole name? Could any of these people be from your family? Why or why not?
- Create a family tree on separate paper. Highlight the names of your relatives who were alive in 1912, the year Titanic sailed. 7

Part 2: Look for passengers who are connected to your state. Fill in this chart with their information. Use separate paper if you need more room. The last column is filled in during your field trip.

| Name | Boy or Girl? Age? | Class on Ship | Last residence | Job | At Exhibition |
|------|-------------------|---------------|----------------|-----|---------------|
| | | | | | |
| | | | | | |
| | | | | | |

Put these people on a map of your state in their appropriate cities, towns, or counties. Be sure to add the names of those locations on the map. Put yourself on the map, too!

| | | ME | | | | | | | | | | | | | | | |
|-------|-------------------------|---------|----------------|-----------|---|----------------------------------|---|--------|---|--------|-----------------------------------|---|---|----------------------------------|--|---------------------------------|--|
| Date | | V | | | | | | | | | | | | | | | |
| Class | Lesson 10: Telling Time | TITANIC | April 14, 1912 | Breakfast | Another ship reports icebergs in the area | Passengers go to church services | Another ship reports icebergs in the area | Lunch | Another ship sends a message about icebergs | Dinner | Another ship warns about icebergs | The captain says goodnight to his friends after dinner. | Saloon stewards finish working in the restaurants | Captain Smith gets ready for bed | The lookouts watch for icebergs; a message from another ship about ice | Bedtime! Lights are turned out. | |
| Name | | TIME | Sunday | 8:30am | 9:00am | 11:00am | 11:40am | 1:00am | 1:42pm | 6:00pm | 7:30pm | 8:55pm | 9:00pm | 9:20pm | 9:30pm | 10:00pm | |

The Ship hits an iceberg

11:39pm

| TIME | TITANIC | ME |
|---------|---|----|
| Monday | April 15, 1912 | |
| 12:05am | The lifeboats are uncovered | |
| 12:10am | 1st call for help is sent | |
| 12:15am | The band plays music to calm people | |
| 12:25am | Women and children start to get in the lifeboats | |
| 12:45am | 1st lifeboat sails into the ocean | |
| 2:20am | Last lifeboat sails; Titanic disappears in the water | |
| 3:30am | People in lifeboats see lights from a ship coming to save them, Carpathia | |
| 4:10am | 1st lifeboat gets to <i>Carpathia</i> | |
| 8:30am | Last lifeboat gets to Carpathia | |
| | | |

While on your field trip, look for photos that show some of the events in the chart. When you find pictures or artifacts that match an event, put a star next to the time on your chart.

1. What is the same between your Sunday/Monday and the Sunday/Monday that the Ship sank? What is different?

2. Pretend that you were on Titanic. Draw pictures to tell a story about your last day on the Ship and about being saved.

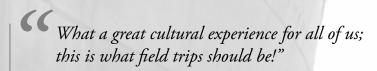
ADDITIONAL STUDENT ACTIVITIES

Field Trip Scavenger Hunt

Word Search

Crossword Puzzles

Answer Key



(a) Scavenger Hunt

Relive the fateful journey of the world's most famous ship as you lead your own expedition through Titanic: The Artifact Exhibition.

- 1. How many passengers and crew were on board Titanic 6. How old was Madeleine Force when she married on her maiden voyage?
 - a. 1,500
 - b. 2,208
 - c. 1,324
- Who was the Managing Director of Design at Harland & Wolff?
 - a. J. Bruce Ismay
 - b. Lord Pirrie
 - c. Mr. Thomas Andrews
- Where did *Titanic* stop to collect mail and additional passengers before setting sail across the North Atlantic for New York?
 - a. Cherbourg & Queenstown
 - b. Belfast & Southampton
 - c. Southampton & Halifax
- 4. What were the first names of Captain Smith's wife and daughter?
 - a. Ellen & Harriet
 - b. Elisabeth & Hannah
 - c. Eleanor & Helen
- 5. Where were the two most expensive First Class Cabin Suites located?
 - a. B Deck
 - b. Promenade Deck
 - c. A Deck

- Col. John Jacob Astor?
 - a. 18
 - b. 21
 - c. 26
- 7. How many boilers were on Titanic?
 - a. 152
 - b. 29
 - c. 3
- How many hours does it take for a submersible to dive down to Titanic's wreck site?
 - a. 2.5
 - b. 40-90
 - c. 12-15
- 9. How many perfume vials were packed in Adolph Saalfeld's luggage?
 - a. 70
 - b. 65
 - c. 55
- 10. When did *Titanic* finally disappear into the water?
 - a. 2:20 am on April 15, 1912
 - b. 2:20 am on April 14, 1912
 - c. 2:20 am on September 1, 1985

- A. What is the name of the passenger on your boarding pass?
- C. Did you survive the sinking?
- E. What was the highlight of your visit to the Exhibition?

- B. What class were you traveling in?
- D. Name one interesting fact about your passenger.

Answer Key on page 28





H O K M P O B M H D 田 \bigcirc Ω OH \bigcirc $\exists \ \vdash \ \forall$ \triangleleft \Box α \sum \circ \sum り R ഥ Ω 工 ഥ \bigcirc Д 딥 \times Щ \geq \triangleleft \triangleleft \Box \sum \times \leq $\Omega \triangleleft$ 田 \bowtie \sum \bigcirc \mathbb{Z} \triangleleft П 召 Γц \vdash \cong \vdash \leq Н \leq \mathbb{H} \sum ΗЩ 口 \sum \bigcirc \vdash \vdash Ω \geq ĹΤΙ М 딥 \circ Д М H 出 \prec ഥ \vdash ∇ \vdash \vdash \geq \sum H Ω H O H H X Hb b s l H \mathbb{Z}

ICEBERG LIFEBOAT RESCUE SHIP SMITH SOUTHAMPTON TITANIC UNSINKABLE



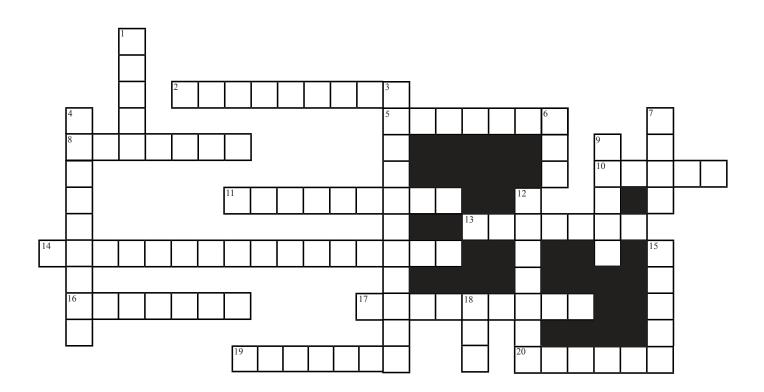


| 1 | | 2 | | 3 | | | ⁴ F | | | |
|---|---|---|--|---|---|---|----------------|--|---|--|
| | | | | | | | U | | | |
| | | | | | _ | 5 | Т | | | |
| 6 | | | | | | • | R | | | |
| | | | | | - | | Е | | | |
| | | | | | 7 | | L | | | |
| | _ | | | | | | L | | - | |
| | 8 | | | | | | Е | | | |

| ACR | OSS | DO | DOWN | | | | | |
|-----|--|----|---------------------------------------|--|--|--|--|--|
| 4 | Frederick saw the iceberg first | 1 | Captain Smith's first name | | | | | |
| 5 | White Line | 2 | Women and first | | | | | |
| 6 | <i>Titanic</i> is at the bottom of the Ocean | 3 | Month that Titanic sails | | | | | |
| 7 | Famous teddy bear on <i>Titanic</i> | 4 | Passenger from Georgia who wrote book | | | | | |
| 8 | Turns out that <i>Titanic</i> was not | | | | | | | |

Answer Key on page 28





ACROSS

- 2 Reddish brown growths of rust caused by iron-eating bacteria on the Ship's wreck
- 5 One of *Titanic*'s sister ships
- 8 City in Canada where many victims are buried
- Number of working funnels
- Name of the ship that rescued survivors
- 13 The cause of the Ship's sinking
- 14 R.M.S.
- 16 Kind of car in the Ship's cargo
- 17 Right-hand side of a ship
- 19 Edward J. Smith
- Number of lifeboats on the Ship

DOWN

- 1 Month of the Ship's launch
- Passengers boarded the Ship in this British port
- 4 City in France where the Ship made
- 6 Distress signal before SOS
- 7 Left-hand side of a ship
- 9 Rear-end of a ship
- 12 City where *Titanic* was built
- 15 Managing Director of the White Star Line
- 18 Front-end of a ship


Answer Key on page 28



Scavenger Hunt Answers: Page 24

- 1. b 2,208
- 2. c Mr. Thomas Andrews
- 3. a Cherbourg and Queenstown
- 4. c Eleanor and Helen
- 5. a B Deck
- 6. a 18
- 7. b 29
- 8. c 12-15
- 9. b 65
- 10. a 2:20 am on April 15, 1912

Word Search Answers: Page 25



Crossword Answers: Page 26

Across:

- 4. Fleet
- 5. Star
- 6. Atlantic
- 7. Polar
- 8. Unsinkable

Down:

- 1. Edward
- 2. Children
- 3. April
- 4. Futrelle

Crossword Answers:

Page 27

Across:

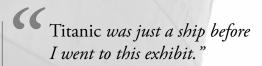
- 2. Rusticles
- 5. Olympic
- 8. Halifax
- 10. Three
- 11. Carpathia
- 13. Iceberg
- 14. Royal Mail Steamer
- 16. Renault
- 17. Starboard
- 19. Captain
- 20. Twenty

Down:

- 1. April
- 3. Southampton
- 4. Cherbourg
- 6. CDQ
- 7. Port
- 9. Stern
- 12. Belfast
- 15. Ismay
- 18. Bow

APPENDIX

- 1. Project Ideas
- 2. Facts & Figures
- 3. Primary Sources: Eyewitness Reports
- 4. Newspaper Headlines
- 5. Ship Diagram
- 6. Epilogue: Carpathia



1. PROJECT IDEAS

Additional suggestions for Research Projects, Creative Writing Activities, and Journal Prompts:

The People

- Imagine the thoughts of Captain Smith as the Ship is going down.
- You made it into a lifeboat. Debate the reasons for and against rowing back to save more people.
- As the captain of *Californian*, explain your actions and decisions that night.
- What were the fates of the passengers who survived the sinking?
- Read Terror on the Titanic by R.A. Montgomery
 (Skylark, 1997) from the Choose your Own
 Adventure® series aloud and let the class vote
 on the decisions. Have students try their hand at
 writing their own version as a passenger on Titanic.
- Imagine the experiences of the crew aboard the rescue ship *Carpathia* and the recovery ship, *Mackay-Bennett*.

The Aftermath

- Describe a research and recovery expedition to the wreck site as the operator of a submersible.
- Create a travel brochure to advertise an adventure aboard a recovery and exploration expedition today.
- Compare the travel times for a trans-Atlantic voyage, from the Age of Exploration to today.
- Explore the science behind which artifacts have survived and why.
- What safety procedures and changes have been implemented as a direct result of this disaster?
- What marine life calls the Ship's remains home?
- Compare and contrast the inquiries in the US (Senate hearings) and Britain (Board of Trade investigation).

The Ship

- What were the fates of *Titanic*'s sister ships, *Olympic* and *Britannic*, as well as that of the last surviving White Star Line ship, *Nomadic*?
- Create a travel brochure to advertise *Titanic* in 1912.
- Investigate unusual cargo, such as "dragon's blood" and a new car.
- Investigate animals onboard as pets, livestock, and food.
- Compare and contrast *Titanic* to a modern cruise ship.
- Measure out the dimensions of a lifeboat (30 x 9 x 4 ft.) on the floor and mark with tape to have students see how many of them would fit (collapsible dimensions, 27.5 x 8 x 3 ft.).
- The black line master of the Ship diagram in the Appendix can be used for activities such as coloring class sections, or indicating locations of artifacts seen at the Exhibition.



Terror on the Titanic by R.A. Montgomery

2. FACTS AND FIGURES


KEY SHIPS

| | RMS Titanic | RMS Carpathia | SS Californian |
|-------------------|-------------------------------|-------------------------|---------------------|
| Length | 882 ½ ft. (22 school buses) | 558 ft. (14 buses) | 447 ft. (11 buses) |
| Width | 92 ½ ft. | 64 ½ ft. | 54 ft. |
| Speed | 21-24 knots (24-27 mph) | 14–17 knots (16–20 mph) | 13 knots (15 mph) |
| Funnels | 4 (3 working + 1 fake) | 1 | 1 |
| Capacity | about 3,300 | about 1,700 | about 50 |
| Owner | White Star Line | Cunard Line | Leyland Line |
| Captain | Edward John Smith | Arthur Henry Rostron | Stanley Tutton Lord |
| Wireless operator | John Phillips Harold Bride | Harold Cottam | Cyril Evans |
| Departure | England | New York | England |
| Destination | New York | Adriatic Sea | Boston |
| Sank | 1912 | 1918 | 1915 |
| Gross tonnage | 46,329 | 13,500 | 6,200 |

Titanic

| Net tonnage: 21,831 | | |
|---|--|--|
| Displacement: 66,000 tons | | |
| Reciprocating engines: 30,000 i.h.p | | |
| Turbine engine: 16,000 s.h.p | | |
| Height: 175 ft. keel to funnel top, 60 ½ ft. waterline to boat deck | | |

Carpathia started picking up survivors around 4:00 am.



TITANIC'S PASSENGERS

Lifeboat Capacity: 1,178

Totals

| Class | Saved | Lost | Total |
|--------------|-------|------|-------|
| First Class | 201 | 123 | 324 |
| Second Class | 118 | 166 | 284 |
| Third Class | 181 | 528 | 709 |
| Crew | 212 | 679 | 891 |
| Totals | 712 | 1496 | 2208 |

Survival Rate by Class

| First Class | 62% |
|--------------|-----|
| Second Class | 42% |
| Third Class | 26% |
| Crew | 24% |
| | |





Only 712 made it onto the lifeboats that could have held over a thousand people.



Water drains from a lifeboat hoisted aboard the *Carpathia*. *Photo courtesy of Michael Pocock, www.maritimequest.com*


3. PRIMARY SOURCES: EYEWITNESS REPORTS

1. Second-class passenger Marshall Drew, an 8-year-old British boy, was traveling with his aunt and uncle who were raising him:

When the *Titanic* struck the iceberg, I was in bed. However, for whatever reason, I was awake and remember the jolt and cessation of motion. A steward knocked on the stateroom door and directed us to get dressed, put on life preservers and go to the boat deck, which we did. The steward, as we passed, was trying to arouse passengers who had locked themselves in for the night. Elevators were not running. We walked up to the boat deck. All was calm and orderly. An officer was in charge. 'Women and children first,' he said, as he directed lifeboat number 11 to be filled. There were many tearful farewells. We and Uncle Jim said good-bye.... The lowering of the lifeboat 70 feet to the sea was perilous. Davits, ropes, nothing worked properly, so that first one end of the lifeboat was tilted up and then far down. I think it was the only time I was scared. Lifeboats pulled some distance away from the sinking *Titanic*, afraid of what suction might do.... As row by row of the porthole lights of the *Titanic* sank into the sea, this was about all one could see. When the Titanic upended to sink, all was blacked out until the tons of machinery crashed to the bow.... As this happened hundreds and hundreds of people were thrown into the sea. It isn't likely I shall ever forget the screams of these people as they perished in water said to be 28 degrees.



2. First-class passenger Colonel Archibald Gracie, a 53-year-old American, had to jump from the top deck:




My friend Clinch Smith made the proposition that we should leave and go toward the stern. But there arose before us from the decks below, a mass of humanity several lines deep converging on the Boat Deck facing us and completely blocking our passage to the stern. There were women in the crowd as well as men and these seemed to be steerage passengers who had just come up from the decks below...

After sinking with the Ship, it appeared to me as if I was propelled by some great force through the water. This might have been occasioned by explosions under the water, and I remembered fearful stories of people being boiled to death. Again and again I prayed for deliverance, although I felt sure that the end had come. I had the greatest difficulty in holding my breath until I came to the surface. I knew that once I inhaled, the water would suffocate me. When I got under water I struck out with all my strength for the surface.... There was nothing in sight save for the ocean, dotted with ice and strewn with large masses of wreckage. Dying men and women all about me were groaning and crying piteously. By moving from one piece of wreckage to another, at last I reached a cork raft. Soon the raft became so full that it seemed as if she would sink if more came on board her. The crew for self preservation therefore had to refuse to permit any others to climb on board. This was the most pathetic and horrible scene of all.

3. 34-year-old British school teacher Lawrence Beesley was traveling in Second Class:

As I dressed, I heard the order shouted 'All the passengers on deck with the life belts on.' We all walked up slowly with the life belts tied on over our clothing, but even then we presumed that this was merely a wise precaution the captain was taking. The Ship was absolutely still, and except for the gently, almost unnoticeable, tilt downwards, there were no visible signs of the approaching disaster. But, in a few moments, we saw the covers being lifted from the boats and the crews allotted to them standing by and uncoiling the ropes, which were to lower them. We then began to realize that it was more serious matter than we had at first supposed. Presently we heard the order 'All men stand back away from the boats. All ladies retire to the next deck below.' The men all stood away and waited in absolute silence, some leaning against the end railings of the deck, others pacing slowly up and down. The boats were then swung out and lowered. When they were level with the deck where all the women were collected, the women got in quietly, with the exception of some, who refused to leave their husbands. In some cases they were torn from their husbands and pushed into the boats, but in many instances they were allowed to remain, since there was no one to insist that they should go.



4. 7-year old Eva Hart was a second-class passenger on her way to Canada with her parents:



She [Mother] felt this little 'bump' as she always described it, because we were a very long way from it. We were on the port side of the ship and the collision was on the starboard side of the Ship, and had she been asleep it wouldn't have awakened her... she immediately awakened my father... My father went away and spoke to one of the sailors and came back and said 'We've hit an iceberg...they're going to launch the lifeboats but you'll all be back on board for breakfast.' They started to lower the boats and my father put my mother and I in without any trouble at all.... I never saw him again...he told me to hold my mummy's hand and be a good girl, that's all he said. The panic seemed to me to start after the boats had gone, we could hear it...after we were rowing away from the Ship...then we could hear the panic of people rushing about on the deck and screaming and looking for lifeboats...I was terrified... it was dreadful...the bow went down first and the stern stuck up in the ocean what seemed to me like a long time...but it stood up stark against the sky and then keeled over and went down, you could

hear the screaming and thrashing about in the water...and finally the ghastly noise of the people thrashing about and screaming and drowning, that finally ceased. I remember saying to my mother once, 'How dreadful that noise was' and I'll always remember her reply and she said 'Yes, but think back about the silence that followed it...because all of a sudden the Ship wasn't there, the lights weren't there and the cries weren't there.'

4. NEWSPAPER HEADLINES



Image courtesy of Michael Pocock, www.maritimequest.com

New York, April 16,--The official announcement of the White Star line of positive news that there are 868 rvivors of the Titanic on board the steamship Carpathia and the fact that only the names of 315 of those ved have been sent in by wireless, shows that there are 533 persons rescued from the Titanic whose names have not been received here. Col. Astor, Maj. Butt and many other noted men are not on the Carpathia.

For Syracuse and vicinity of selfer to-night and Wydr

SYRACUSE NACO

PRICE TWO CENTS

SYRACUSE, N. Y., TUESDAY EVENING, APRIL 16, 1912. EIGHTEEN PAGES

CARPATHIA, ONLY RESCUE SHIP, SAVES 868 PERSONS


Cunarder Will Arrive in New York City Thursday Night With Titanic Folk.

BEYOND WIRELESS REACH

abense interest Conters in Slow Approach of Reseas Ship With First Authentic Details of Great Tragedy—Carpethia's Wireless Plant Faeble.

York, April 16.—Intense secutors in the grandes sectors in the grandes sold to New York of the line, this, bearing, the services Transc, reported to number Itanic, reported to make it is this ship which pross a bring the first authorities and in the second security of the prosecution of the second security of the second security and the second security of the second security of the security of t

WORLD'S BIGGEST SHIP WHICH WENT DOWN
CAUSING THE LOSS OF HUNDREDS OF LIVES



HOPE FOR MISSING HOST GROWS DIM

Wiresas integers interest that you was a security in a large make it appears than in 80 ord than 86 of the Titamy's pussengers were seved. These are on the Ourgabbin. Plantes from the Virgitian and Partisles, which it was hoped had planted up nervivors of the avial sea tragedy, intimate that these chaps found no activors.

movining by the Marconia Virteger Tele-graph command from the company's The first of Mynthine Kerrey half and Outlier Even, from the First of Mynthine Section of Mynthine Kerrey half and Outlier Even, from the Mynthine Kerrey half and the Command Section of Mynthine Sect

AWFULTRAGEDY SHOCKS WORLD

Little Doubt Remains That Ice-Strewn North Atlantic Has Swallowed Great Ship With Its Hundreds, Including Many of Nation's Wealthiest and Most Noted Men.

WILD SCENES OF GRIEF ASHORE

Most Terrible Marine Disaster of History Brings Universal Grief-The Liners Looked Upon as Possible Saviors of Missing Report Failure to Find Any

The aspalling magnitude of the wreck of the giant liner Titanic has been but little mitigated by the fragmentary information which has filtered in up to this afternoon. The rescuing ateapre Carpathia has 86% asservivors on board, according to the latest news received at the offices of the White Stat line in this city. This increases the list of saved by about 200 from the number first reported. But except for this, the favorable details are imagnificant compared with the supreme fact that the Titanic is at the bottom of the Atlantic and that the shattered wreck took with her 1,341 victims to their death. However, a fill were varied by the first repairs across the tent services of the first repairs across the first think the first repairs across the services of the first repairs across the services of the first perfect perfect of the first perfect of the first perfect perfect of the first perfect of the first perfect perf

grater and lettings refer that helpes of necessary


Image courtesy of Michael Pocock, www.maritimequest.com

New York, April 17---The sinister mystery of the Titanic was deepened to-day by vague reports that there are not as many as 868 survivors on the Carpathia—that 2,000 were drowned, and that the Carpathia, creeping in silent mourning toward port, will bear a tale horrible beyond belief.

For Byractic and Viginity—Ri or show to-night and Thyraday en inc. probably followed by dearing-

PRICE TWO CENTS

LINER TITANIC SINKING AFTER FATAL COLLISION WITH ICEBERG



SAYS TITANIC

DECLINED HELP

ONLY 705 ARE ON CARPATHIA

Latest Wireless Message From Conorder Confirms the wars That the Disaster Is Great-Than First Reported

Hew York, April 17.—Pears that the Tituric distancer would be were greater than the wireless dispatches of the part twenty-from hour have indicated were practically confirmed this after more when the Gunsel line received the following dispatch from Wyfafel Thompson of the Boston Gulden with a parameter of the retearch removal to relative the relative to the parameter of the steamhip Transmin.

This was the removal to the relative to the control of the parameter of the relative transmin the control of the parameter of the parame

TWENTY PERISH IN CUBS DELAYED

The Situation Becomes Worse Hourly-Families Are Living in Trees.

BY TRAIN WRECK

ARKANSAS FLOODS Chicago Baschell Playere Hold Up on Way to Gindmanti by Derailmork. The cream a yr the transfer at the little way to the control of the cont

U. S. GOVERNMENT TO SUMMON PASSENGERS OF TITANIC IN STERN PROBE OF TRACEDY

SHIP CAPTAIN OFFICIAL WORD FROM CARPATHIA

Smith to The Secondar Resold
Washington. April 17.—The Reports Picking Up S. O. S. crusters Cheester street a thirdling race with its states ships. The States up the New England coast rooting and at 0 is clear that ships are the states of t

TAKEN TO SCENE OF TITANIC WRECK Cable Ship Chartered by the

White Star Line as a Mid-ocean Morgue.

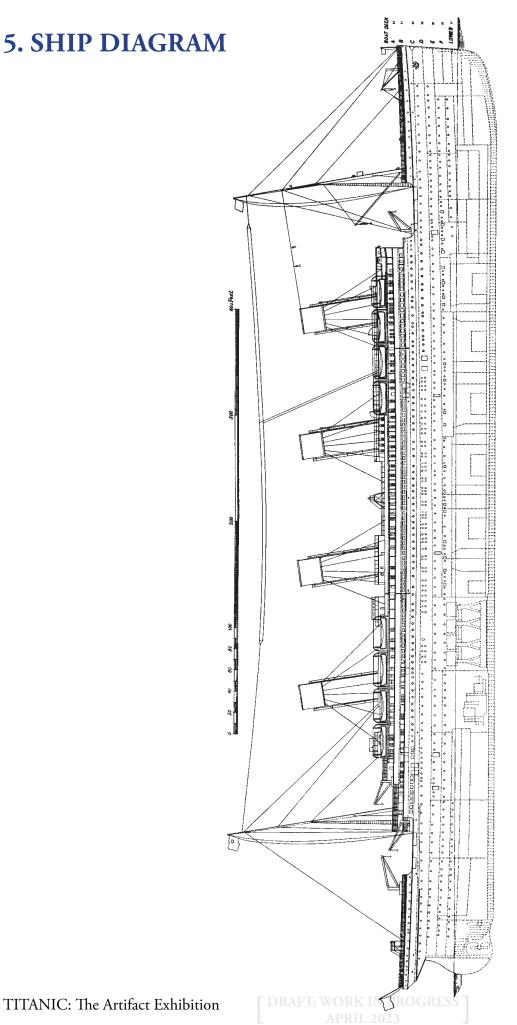
composed to the fine the common of the commo

HUNDRED COFFINS OVER 2,000 LOST,

here to-day from the wireless station at Canabardown, N. S. via

BODIES OF VICTIMS

Image courtesy of Michael Pocock, www.maritimequest.com




6. EPILOGUE: CARPATHIA

Carpathia's Launch and Accommodations

The RMS *Carpathia* was a transatlantic passenger steamship owned by the Cunard Line. It was built by C.S. Swan and Hunter Ltd. at their Wallsend Shipyard at Newcastle-upon-Tyne in England. Construction began in September 1901, and she launched in August of the next year. By April of 1903, she was ready to begin her journey down the River Tyne towards her sea trials in the North Sea.

Unlike *Titanic*, *Carpathia* was not a luxury liner built to please the wealthy passengers. *Carpathia* was more of an intermediate -sized workhorse, a basic but durable ship intended for mostly second- and third-class passengers. *Carpathia* was also designed to carry cargo, including chilled beef from the U.S. kept in refrigerated compartments as well as mail to and from America.

Though *Carpathia* was built for passengers with moderate to low incomes, she still provided a class of service rarely found for travelers of that status. For example, though the majority of *Carpathia*'s third-class passengers stayed in dormitory-style areas, nearly 500 could book two-, four-, or six-berth cabins. It was in the common areas that *Carpathia* outshone most previous ships of her kind. The second-class public rooms included a spacious ladies room and library as well as a gentleman's smoking room; the third-class public rooms included a wood-paneled dining saloon, a large smoking room, a ladies sitting room, a bar, and a covered promenade.



Carpathia at dock in New York.

The Rescue

At 12:35 a.m. on April 15, Harold Cottam, *Carpathia's* wireless operator, informed Captain Henry Rostron that an urgent distress signal had just been received from *Titanic*. Cottam's shift had already ended, but he was waiting for another ship (the *Parisian*) to reply to an earlier message. Cottam kept his headphones on as he removed his jacket and prepared to turn in for the night. It was then Cottam received the message, "Come at once. It is a distress message; CQD"

Captain Rostron immediately began preparing *Carpathia* to help the stricken vessel. An extra shift of stokers was called to duty to "make all possible speed to the *Titanic*." Since Rostron knew *Titanic* had struck an iceberg, he doubled *Carpathia*'s lookouts. The ship's three doctors set up *Carpathia*'s dining halls as triage areas. The officer's cabins, including Rostron's, were prepared to accommodate the survivors. All hands were called on deck.

Within two hours of hearing of *Titanic*'s first distress signal, *Carpathia* entered an ice field. "Between 2:45 and 4 o'clock, the time I stopped my engines, we were passing icebergs on every side and making them ahead and having to alter our course several times to clear the bergs," said Rostron at the U.S. Senate's *Titanic* investigation. This slowed *Carpathia*'s path to *Titanic*—"I had to take extra care and every precaution to keep clear of anything that might look like ice," reported Rostron, who had over 1,000 people on board his own ship to be worried about. The 58-mile journey ended up taking about three-and-a-half hours to complete. At 4 a.m., the first of *Titanic*'s lifeboats was spotted. Rostron brought his ship alongside it, and began bringing survivors on board.

Minutes later, Rostron saw the remaining lifeboats bobbing in the frigid ocean waters within a four-mile radius of *Carpathia*. He recalled something else as well: "I also saw icebergs all around me. There were about 20 icebergs that would be anywhere from 150 to 200 feet high and numerous smaller bergs." Rostron successfully maneuvered *Carpathia* around the dangerous icebergs. By 8:30 a.m. the *Carpathia* reached every lifeboat and all survivors were on board. In total, 712 people survived the *Titanic* disaster. Three people taken aboard *Carpathia* had already died of exposure and another man died shortly after rescue. A service was held for the four dead men at 4 p.m. that day, and they were buried at sea.

On Board Carpathia, the Ship of Widows

The mood on board *Carpathia* was a mixture of relief and grief—relief at having been rescued from the frigid waters of the Atlantic and grief for the loss of husbands, wives, and children who had not been so lucky. Ohio resident Mary Wick, who lost her husband George in the sinking, summed up the mood in an interview she gave to the *Cleveland Plain Dealer* five days after the disaster: "It seemed ages before we were picked up by the *Carpathia*—the ship of widows… the scenes of grief were terrible…oh it was so ghastly."

Only four of the rescued wives aboard *Carpathia* reunited with their husbands. Those not so fortunate tried to console each other. Groups of dozens of women gathered in the ship's dining saloons, weeping and holding one another. The mood aboard *Carpathia* was not helped by the weather. A heavy storm struck the day after rescue and continued for three days; a blanket of fog formed in the middle of the storm and slowed the ship's pace considerably.



Titanic survivors on Carpathia's deck.

The crew and passengers of *Carpathia* made every effort to comfort the survivors. Most of the crew had already given up their accommodations. Soon *Carpathia*'s own passengers relinquished their berths and donated clothing to the many who had left *Titanic* with little more than the bare essentials on their backs. "They have been most kind to us," wrote Elizabeth Nye on the back of a piece of paper torn from the *Carpathia*'s wireless log book. "The ship is of course filled with its own passengers but they found places for all of us to sleep—but none of us slept well after going through such a nightmare." Mrs. Nye became a widow at age 29.

Arrival in New York



Crowds wait for the rescue ship on the docks in New York.

After picking up *Titanic*'s survivors, Captain Rostron ordered that *Carpathia* sail directly to New York. Halifax was closer, but would have meant navigating through more ice. Three days later, at just past 9:30 p.m. on April 18, *Carpathia* docked at Cunard's Pier 54 at Fourteenth Street. *Carpathia* was followed by small boats full of reporters and photographers, who shouted questions at survivors through megaphones and whose flashes illuminated the crowded decks of the ship as it sailed into the harbor. A crowd of 10,000 people gathered at the Battery to get the first glimpse of the rescue ship.

Nearly 30,000 assembled in the rain-soaked streets around the dock, choking off traffic for blocks. Doctors and nurses from every hospital in the city stood on the pier. Ambulances idled, ready to ferry survivors to area hospitals. The first *Titanic* survivor to walk down *Carpathia*'s gangplank toward the hushed, anxious crowd was a woman in a dress, "Obviously patched up from contributions of the *Carpathia*'s passengers, her face red from weeping...she started down the gangplank, stopped, perplexed, almost ready to drop with terror and exhaustion" according to a *New York Times* reporter on the scene. For over two hours survivors streamed down the gangplank to the pier. The last of them made the trek just after midnight—four small children who had taken ill on *Carpathia*.



After their rescue by *Carpathia* and arrival in New York City, *Titanic* crew members receive dry clothes. *New York Times*



Carpathia's officers.

Titanic Passengers Thank Captain Rostron

On May 29, 1912, the *Titanic* Survivors' Committee honored the captain and crew of *Carpathia* in a ceremony held in the ship's first-class dining saloon. The *Carpathia* was making its first return to New York since delivering *Titanic*'s survivors just over a month earlier.

The Survivors' Committee, chaired by survivor Fredric Seward, presented Captain Arthur Rostron and his officers and crew with gold, silver, and bronze medals. They also gave Captain Rostron a silver loving cup as a symbol of their gratitude to the man who had navigated dangerous waters deep in the night to come to their rescue. The 15-inch silver cup bore the following inscription:

Presented to Captain A.H. Rostron, R.N.R., commander of the R.M.S Carpathia. In grateful recognition and appreciation of his heroism and efficient service in the rescue of the survivors of the Titanic on April 15, 1912, and of the generous and sympathetic treatment he accorded us on his ship.

Other members of the Survivors' Committee in attendance besides Mr. Seward were Karl Behr, Margaret "Molly" Brown—who handed the loving cup to Captain Rostron—Isaac Frauenthal, George Harder, Frederic Spedden, and Mauritz Björnström-Steffansson. The group had formed while still on board *Carpathia* just two days after their rescue.



Captain Arthur H. Rostron of Carpathia.

All I can say is that, first, I tried to do my duty as a sailor; second, I tried to do it toward suffering humanity. But I will not take the credit for the achievement of that night when we went to the aid of the people of the *Titanic*. I do not deserve this credit. My crew does deserve it, and to them I want to give my heartfelt thanks for their loyalty, valor, and fidelity to the trust that was imposed. I cannot think of them too highly for they have brought this honor to me and to themselves, and I feel humbly proud of what has been done for me through their valor.

—ARTHUR ROSTRON, Captain of the Carpathia

The eyes of the world are upon you and were upon you when you came to us on the open ocean, when we saw the *Carpathia* coming to us out of the dawn, and to all of you we wish to give our heartfelt thanks. For your hospitality, for your devotion, for your unselfishness, and for all that was done for us we never can be adequately grateful, and as a slight token of that appreciation we wish you to accept the medals that we have had struck for every man and woman of this ship.


—FREDERIC SEWARD, First-class *Titanic* passenger and survivor

The Fate of Carpathia


Just over six years after *Titanic* sank, the *Carpathia* joined her at the bottom of the sea. On July 17, 1918, as World War I raged, *Carpathia* steamed toward New York from Liverpool, England. She was part of a convoy of ships made necessary by the dangerous German U-boats patrolling the waters off Britain. *Carpathia*'s convoy, passing by the east coast of Ireland, was followed by the German submarine U-55, captained by Wilhelm Werner. There were three lines of ships in the group; in the center of the middle column, Werner spotted the *Carpathia*.

The U-55 fired three torpedoes at *Carpathia*, hitting her each time. Two of the torpedoes struck the engine room towards the middle of the ship, killing five crew members; the other struck *Carpathia*'s forward section. Captain William Prothero of the *Carpathia* knew his ship was doomed, and had all hands abandon ship. Of the 280 passengers and crew on board, 275 survived. They were picked up by a minesweeper, the HMS *Snowdrop*. *Carpathia* disappeared beneath the sea two-and-a-half hours after the attack.

The wreck of *Carpathia* lay in over 500 feet of water off the east coast of Ireland for 81 years before she was discovered by a team from the National Underwater and Marine Agency founded by American author Clive Cussler.



Titanic survivors arrive at the rescue ship, Carpathia



Carpathia.

NOTES:

NOTES:

NOTES: